

Sustainable LED Lighting Solutions...

# DATA SHEET.

**EL-CHNL-P02** | eLume LED Channel P02

#### SPECIFICATIONS.


MODEL #	EL-CHNL-P02/x $(x = Lens Type)$
DESCRIPTION	Standard Elume LED Channel P02
LENS OPTIONS	Clear, Frosted or Milky White
LENGTH	2M (78.74") Custom Lengths Available
MATERIAL	Aluminum w/ Matt Finish
HARDWARE	2 Mounting Clips + 2 End Caps Per 1M

### **BENEFITS.**

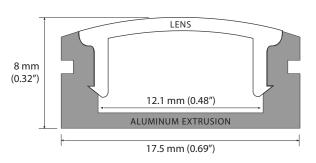
- Allows for simple and finsihed installation of eLume LED Tape
- Light weight aluminum extrusion
- Mounting clips allows for simple installation.
- Mounting clips can be placed anywhere along the channel.
- Channel easily snaps into mounting clips.
- Standard length 2M(6.5Ft) Custom lengths available.
- Lengths can be placed next to each other for continous runs.
- Field cuttable.
- 3 lens options Clear, Milky White or Frosted.
- Lens easily snaps into channel.
- Extremely slim profilfe.
- End clips easily insert for a finished appearance.

### **LEAD & PROFILE**






### **CROSS SECTION**



### LENS OPTIONS.







MILKY WHITE

FROSTED


NO MAX CONTINOUS LENGTH  $\,$  (  $\,$  Limited only by your LED Light Tape power restrictions )

# **CONTACT INFO.**

www.elumanation.com T: 416.225.6400 info@elumanation.com 1621-3 McEwen Drive, Whitby ON. Canada. L1N 9A5

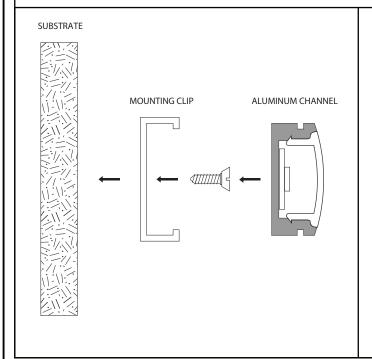
# **ELumanation**

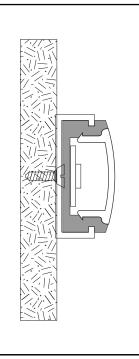
### ELUME LED LIGHT TAPE - P02 CHANNEL - PLUG & PLAY WIRING SCHEMATICS

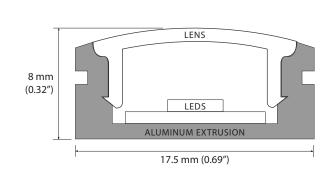


## ELUME LED LIGHT TAPE - P02 CHANNEL - MOUNTING

### **ELUME P02 CHANNEL - CROSS SECTION**







<i><b>ELumana</b>Lion</i>
LED LIGHTING SOLUTIONS

1621-3 McEwen Drive, Lakeview Industrial Park Whitby, ON. Canada L1N 9A5 T - 416.225.6400 E - info@elumanation.com W - www.elumanation.com SCALE: CHECKED BY:
NOT TO SCALE

JOB NUMBER: DETAILED BY:

NO.

DATE: NO.

REVISION:

DATE:

ALL DESIGNS, DRAWINGS AND SPECIFICATIONS ARE AND SHALL REMAIN THE PROPERTY OF ELIMANATION INC. WERE CREATED AND DEVELOPED FOR USE ON OR IN CONNECTION WITH THE SPECIFIED PROJECT AND SHALL NOT BE COPIED WITHOUT THE WRITTEN PERMISSION OF ELIMANATION INC. WRITTEN DIMENSIONS SHALL TAKE PRECEDENCE OVER SCALED DIMENSIONS. PLEASE NOTE ALL SPECIFICATIONS ARE FOR REFERENCE ONLY AND DIMENSIONS MUST BE APPROVED BY CLIENT BEFORE PRODUCTION. ELIMANATION INC SHALL BE NOTIFIED OF ANY VARIATION FROM THE DIMENSIONS AND CONDITIONS SHOWN ON THESE DRAWINGS.

JOB TITLE:

ELUME LED LIGHT TAPE - P02 CHANNEL - MOUNTING

DRAWING TITLE:

ELUME LED LIGHT TAPE - P02 CHANNEL - MOUNTING

A1.1

DATE: